Learning Mode and Exemplar Sequencing in Unsupervised Category Learning

Dagmar Zeithamova and W. Todd Maddox University of Texas at Austin

Exemplar sequencing effects in incidental and intentional unsupervised category learning were investigated to illuminate how people form categories without an external teacher. Stimuli were perfectly separable into 2 categories based on 1 of 2 dimensions of variation. Sequencing of the first 20 training stimuli was manipulated. In the blocked condition, 10 Category A stimuli were followed by 10 Category B stimuli. In the intermixed condition, these 20 stimuli were ordered randomly. Experiment 1 revealed an interaction between learning mode and sequence, with better intentional learning for intermixed sequences but better incidental learning for blocked sequences. Experiment 2 showed that manipulating trial-to-trial variability along each dimension can impact intentional learning. Training sequences that emphasized variation along the category-relevant dimension resulted in better performance than sequences that emphasized variation along the category-irrelevant dimension. The results suggest that unsupervised category learning is influenced by the mode of learning and the order and nature of encountered exemplars.

Keywords: unsupervised learning, classification, sequence effects, incidental and intentional learning

Categorization is an integral part of cognition. Most category learning research focuses on supervised categorization (i.e., categorization that involves external feedback regarding the correct category label). However, unsupervised category learning—the ability to discover or invent categories in the environment without category labels or feedback from an external tutor—may be equally prevalent in everyday life (e.g., Billman & Heit, 1988).

Unlike supervised categorization that is always intentional, unsupervised categorization can be intentional or incidental. For instance, a person who wants to organize her e-mail in-box may decide to create various folders (categories) and come up with a criterion (categorization rule) by which she sorts the incoming messages into these folders. In this case, categorization is unsupervised but intentional: The person decides to create categories that make the most sense to her and best reflect the structure of her incoming e-mail. Conversely, a person may also notice or invent categories incidentally, without a priori intention. A child playing outdoors may notice the large variability among trees and perhaps start to distinguish trees into those with needles and those with leaves. In these cases, categorization is unsupervised and incidental: The persons created separate categories because they happened to notice some structure in the environment even when they were not explicitly looking for any. In this article, we investigate the understudied topic of unsupervised category learning, with a primary focus on the mechanism of intentional unsupervised learning.

Unsupervised categorization has been studied under two complementary paradigms. In one tradition, participants are instructed to sort a set of stimuli into categories of their own choosing, with no right or wrong answer; the research question is what category sorts are preferred by the participants under various circumstances (Colreavy & Lewandowsky, 2008; Medin, Wattenmaker, & Hampson, 1987; Pothos & Chater, 2002; Regehr & Brooks, 1995). In a second tradition, an underlying category structure exists, and the research question is whether participants can discover or match the underlying category structure in unsupervised learning (Ashby, Queller, & Berretty, 1999; Love, 2003). The research presented here is in line with the second tradition and focuses on how sequencing of exemplars can promote or hinder participants' ability to match their categorization choices to the structure of the environment.

Exemplar Sequencing Effects in Unsupervised Category Learning

A useful tool for understanding category learning and constraining its models is studies on the effect of exemplar sequencing. Sequencing (order) effects have been shown to affect both supervised and (incidental) unsupervised learning. Whereas studies of supervised category learning have primarily addressed how contrast of successive stimuli affects the category assignment for the current stimulus with respect to its usual category assignment (Jones, Love, & Maddox, 2006; Jones & Sieck, 2003; Stewart, Brown, & Chater, 2002), studies of unsupervised learning have

Dagmar Zeithamova and W. Todd Maddox, Department of Psychology and Institute for Neuroscience, University of Texas at Austin.

This research was supported in part by National Institutes of Health Grants MH59196 and MH077708 to W. Todd Maddox and a university continuing fellowship to Dagmar Zeithamova. We thank Brad Love for many helpful discussions and Stephan Lewandowsky and Dorrit Billman for helpful comments on earlier versions of the article.

Correspondence concerning this article should be addressed to Dagmar Zeithamova, Institute for Neuroscience, University of Texas, 1 University Station A8000, Austin, TX 78712. E-mail: zeithamova@mail.utexas.edu

addressed whether the underlying category structure itself can be learned under particular exemplar sequences (Clapper, 2006; Clapper & Bower, 1994, 2002). As we also aim to address category learnability under unsupervised learning, we first turn to the studies of unsupervised learning.

An important set of studies that demonstrated large sequence effects in unsupervised learning was conducted by Clapper and Bower (Clapper, 2006; Clapper & Bower, 1994, 2002). They presented participants with exemplars from two featurecorrelation-based conceptual categories. The stimuli varied along multiple binary dimensions, were highly correlated within a category, and formed two perfectly separable categories. Participants did not notice the underlying category structure when presented with category exemplars intermixed from the two categories. However, when presented with a block of exemplars from one category followed by exemplars from the other category, the category structure became obvious.

The results of these experiments supported a theory that postulated a surprise-driven category invention mechanism in unsupervised learning. The main idea is that a sequence of stimuli that belong to one category leads a participant to build a representation of the stimulus space that matches that of the category. When the first stimulus from a second category is presented, its values violate participants' expectations, and this "surprise" leads to the construction of a second category.

Clapper and Bower focused on incidental, spontaneous unsupervised category learning. However, the notion of surprise-driven learning is less meaningful when we consider intentional unsupervised learning. During incidental categorization, a participant has no reason to form multiple categories unless a large expectation violation-the surprise-alerts him or her to the possibility of separate categories. However, it is likely that a participant during intentional categorization actively searches for any meaningful distinction in the stimuli and thus expects some stimuli to be different from others. Interestingly, few studies have examined intentional unsupervised category learning, and none have examined exemplar sequence effects. It is reasonable to expect that the order in which objects are encountered influences intentional unsupervised learning. However, given that the mechanisms of incidental and intentional unsupervised learning may differ, it is questionable whether the sequence effects observed in incidental learning are generalizable to intentional learning.

Overview of Current Studies

The current studies examine the effects of exemplar sequencing on intentional unsupervised learning to determine how it may differ from incidental unsupervised learning. Experiments 1A and 1B examine the effects of blocked versus intermixed exemplar sequencing on intentional and incidental unsupervised category learning. To anticipate, we found that participants are more likely to categorize in agreement with the underlying structure when presented with blocked sequence during incidental learning, but interestingly, the opposite was true for intentional learning.

Experiment 2 extends previous work on stimulus contrast effects in supervised learning to intentional unsupervised learning situations. Stimulus contrast effects demonstrate that a participant's tendency to assign the current stimulus to one of two categories depends upon the category assignment of the previous stimulus and the perceived dissimilarity between the current and the previous stimulus (Jones et al., 2006; Jones & Sieck, 2003; Stewart et al., 2002). We propose that exemplar sequences with different stimulus contrast characteristics will affect intentional unsupervised learning.

Experiment 1A

Experiment 1A tested directly whether a blocked exemplar presentation improves unsupervised learning under intentional learning conditions, as was previously found under incidental learning conditions.

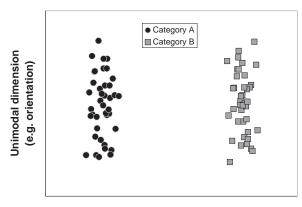
Method

Participants. Seventy-one University of Texas at Austin students participated in the experiment in partial fulfillment of a course credit requirement or for pay. All participants were tested for 20/20, or corrected to 20/20, vision.

Stimuli and apparatus. The stimuli were white lines varying in length and orientation, presented on a black background centered on a computer screen. These physical dimensions were chosen because their perceptual properties are well understood. For example, Nosofsky (1985, 1986) used multidimensional scaling techniques and showed that the psychological scaling solutions mirrored the physical spacing for length and orientation. In addition, Nosofsky showed that the two dimensions are independent of each other and are generally considered to be separable (see also Shepard, 1964). This ensures that the stimulus spacing in the perceptual space closely matches the physical spacing and that the value changes along one dimension do not alter the perception of the other dimension.

We followed the tradition of general recognition theory (Ashby, 1992; Ashby & Townsend, 1986) and represented categories as normally distributed clusters varying along two perceptual dimensions (see also Fried & Holyoak, 1984). The two categories were perfectly separable along one perceptual dimension that was bimodal, whereas the distribution of stimulus values along the second, category-irrelevant dimension was unimodal (see Figure 1). Stimulus value on the bimodal dimension was thus relevant for category membership, whereas the value on the unimodal dimension was irrelevant for category membership. Which physical dimension (orientation or length of a line stimulus) was the bimodal, category-relevant dimension was counterbalanced within each condition, with length serving as the bimodal dimension for half the participants and orientation for the other half.

The selected category structure was convenient for two reasons. As people often prefer unidimensional sorts during unsupervised categorization (Ahn & Medin, 1992; Ashby et al., 1999; Medin et al., 1987; Regehr & Brooks, 1995; but see Colreavy & Lewandowsky, 2008), we aimed to use category structure that offered two possible unidimensional strategies, one matching the underlying category structure and the other being orthogonal to it. To evaluate learning, we determined whether each participant chose to separate stimuli along the bimodal dimension (matching the underlying category structure) or the unimodal dimension, or used some other strategy. Second, previous research typically used a small number of stimuli varying along a few binary-valued dimensions, allowing for only a few testing trials. For example Clapper



Bimodal dimension (e.g. length)

Figure 1. Scatterplot of the stimuli used in all experiments. Each point represents a line with a particular value on the bimodal (relevant) dimension (e.g., length) and the unimodal (irrelevant) dimension (e.g., orientation). Black circles denote members of one category, and gray squares denote members of another category. Lengths ranged approximately from 100 to 500 pixels, and orientations ranged from 0° to 90° .

and Bower (1994) used 8, 24, and 13 testing trials in their Experiments 1, 2, and 3, respectively. However, it is possible that learning may continue with further exposure to the stimuli (Ashby et al., 1999). The category structure used here offers a large number of unique stimuli and allows for probing learning both early and after more extensive exposure.

The stimuli were generated and presented on a computer screen through Psychophysics toolbox (Brainard, 1997; Pelli, 1997) in MATLAB (MathWorks, Natick, MA). The category distribution parameters in actual units are listed in Table 1. Line orientation was constrained to fall between 0° and 90° to avoid crossing the highly salient cardinal orientations of 0° and 90° (Zeithamova & Maddox, 2007).

Procedure. Participants were told that they would be presented with a series of lines that varied across trials in length and orientation and that each line was a member of one of two naturally distinct categories. The participants' task was to discover this natural distinction. The existence of the underlying category structure was emphasized by a cash bonus offered to participants who reached at least 75% accuracy in matching the underlying categories. Participants were told to press one button on the keyboard every time they saw a member of one category and another button every time they saw a member of the other category. Participants were told that it did not matter which button they associated with which category, but after they had figured out the nature of the two categories, they should remain consistent in which label they used for which category.

On each trial, a line was presented and the participant was prompted to categorize it as either an A or a B stimulus by pressing the appropriate keyboard button. The stimulus remained on the computer screen until the participant categorized it, followed by a 1,000-ms blank screen intertrial interval. No feedback was given throughout the experiment.

The experiment consisted of a 20-trial training phase and a 160-trial testing phase. The selection and sequencing of the training trials were manipulated across conditions, and the testing phase

was identical across conditions and consisted of 80 A stimuli and 80 B stimuli randomly intermixed. Participants' categorization strategy was evaluated both early (i.e., during the first 20 testing phase trials, testing length comparable to several previous studies) and across the entire testing phase (i.e., the total of 160 testing phase trials, to evaluate the effect of more extensive exposure).

Three exemplar sequencing conditions were examined. In the intermixed condition, the training phase consisted of 10 A and 10 B stimuli that were randomly selected and presented in an intermixed order. Following Clapper & Bower (2002), the presentation sequence of the stimuli was controlled in the blocked condition, so that a long streak of stimuli from only one category was presented before presenting the first stimulus from the other category. Clapper and Bower found a similar advantage for the blocked condition when they presented a block of A stimuli followed by a block of B stimuli as when they presented a block of A stimuli only. As it was not obvious whether to expect the same finding here, we decided to subdivide the blocked condition further into a blocked AB group and a blocked A-only group. In the blocked AB group, the training sequence consisted of 10 A stimuli followed by 10 B stimuli. In the blocked A-only group, the training sequence consisted of 20 A stimuli only. Stimuli within each category were selected and ordered randomly. Of the 39 participants in the blocked condition, 20 were assigned to the blocked AB group and 19 to the blocked A-only group. To anticipate, we found that both blocked groups-the blocked AB group and the blocked A-only group-performed about equally on all measures.

Results and Discussion

Categorization strategy analysis method. We hypothesized that a participant may use one of three categorization strategies that we call *bimodal*, *unimodal*, and *flat*. The bimodal categorization strategy assumes that a participant consistently uses a rule along the bimodal, category-relevant stimulus dimension (e.g., sorting short lines into one category and long lines into another category when length is indeed the bimodal dimension). The unimodal categorization strategy assumes that a participant consistently uses a rule along the unimodal, category-irrelevant stimulus dimension. The unimodal categorization strategy assumes that a participant consistently uses a rule along the unimodal, category-irrelevant stimulus dimension. The flat categorization strategy assumes that a participant uses a category label with a fixed probability, irrespective of which stimulus is presented. Participants who were best fit

Table 1

Category Structure P	Parameters	Used in	n All	Experiments
----------------------	------------	---------	-------	-------------

Physical dimension	$\mu_{\rm A}$	μ_{B}	σ
Length bimodal			
Length	187.5	412.5	12.5
Orientation	45	45	15
Orientation bimodal			
Length	300	300	100
Orientation	28.1	61.9	1.88

Note. Covariance is zero in each category. Length is given in pixels, orientation in degrees.

by the flat model could be responding randomly or could be adopting a number of different strategies across the experiment.¹

We used a decision-bound model to instantiate each strategy. A detailed formalization of the decision-bound model is provided elsewhere (see Ashby, 1992), but here we briefly describe the basic procedure. Each unidimensional (bimodal and unimodal) model assumes that an observer sets a criterion on a single perceptual dimension and then makes a decision about the stimulus value on that dimension. When the stimulus value falls above the criterion, it is classified as A, and when the stimulus value falls below the criterion, it is classified as B. For example, in the present experiment, observers might use the rule "Respond A if the line length is short, respond B if it is long." The unidimensional (bimodal and unimodal) models have two free parameters: a decision criterion on the selected perceptual dimension and the variance of internal (perceptual and criterial) noise. The bimodal model assumes that the criterion was created along the bimodal dimension (e.g., see Figure 2A); the unimodal model assumes that the criterion was created along the unimodal dimension (e.g., see Figure 2B). Unlike the two unidimensional models, the flat model assumes that the participant responds with a fixed probability of responding A to all stimuli, irrespective of their stimulus values along either dimension. Generally, the flat model has one free parameter, p (the probability of responding A). We also fit a zero-parameter version of the flat model, assuming a fixed probability of responding A at p = .5.

Each of the models was fit to the test phase categorization responses of each participant, once for the first 20 testing phase trials (for comparison with existing literature; "early") and once for all 160 testing trials ("across"). We estimated model parameters using maximum likelihood procedures and the Bayesian information criterion (BIC; Schwarz, 1978). The BIC value is computed from the likelihood of the responses (L), but takes into account the number of free parameters (k) and the number of observations (N) that were used to compute the likelihood (penalizing for extra free parameters):

$BIC = -2 \ln L + k \times \ln N.$

Model fit evaluation. By selecting the model associated with the smallest BIC value, we identified the categorization strategy (bimodal, unimodal, or flat) that best characterized each participant's responses. The majority of participants' data were best fit by the bimodal or the unimodal model (see Figure 3). Visual inspection of each participant's response pattern closely matched those of the formal model fits. A representative response pattern for three participants, each using a different categorization strategy, is presented in Figure 2.

The mean goodness-of-fit value (BIC) for all models and the proportion of responses accounted for by the models, separately for participants that were best fit by the bimodal, unimodal, and flat strategies, are presented in Table 2. The proportion of responses accounted for by a model can be computed by binarizing the likelihood of a response to each stimulus (i.e., predicting Response A when likelihood of A according to the model is higher than likelihood of B, and vice versa) and then computing the proportion of participants' responses that match the predicted response. Table 2 shows that for participants identified as using a bimodal or a unimodal strategy, the corresponding proportion of

correctly predicted responses was very high, around 90%, confirming that these models did an excellent job of characterizing participants' responses.²

Categorization strategy results. Figure 3 depicts the proportion of participants within each group using the bimodal, unimodal, and flat strategy early (first 20 testing phase trials; Figure 3A) and across the full 160-trial testing phase (Figure 3B). To assess strategy preferences in each condition, we tested whether (among the participants exhibiting a consistent-bimodal or unimodalstrategy) one of the strategies was selected over the other strategy significantly more frequently than expected by chance, as evaluated with a binomial test with a probability of p = .5 for each of the two strategies. The results are presented in Table 3. The results (see Figure 3 and Table 3) show that blocked sequences did not lead to better learning in terms of a match between participants' categorization strategies and the underlying category structure. On the contrary, the bimodal categorization strategy was significantly preferred over the unimodal strategy in the intermixed condition, suggesting that participants were sensitive to the underlying category structure when presentation order was not manipulated. In contrast, there was no significant preference for either strategy in the blocked AB condition or the blocked A-only condition. In fact, the unimodal categorization strategy was selected numerically more frequently than the bimodal strategy in both blocked conditions.

Experiment 1B

The advantage of blocked over intermixed exemplar sequences in incidental unsupervised learning has been shown repeatedly (Clapper, 2006; Clapper & Bower, 1994, 2002). This makes the reversed pattern observed in Experiment 1A for intentional learn-

² For brevity, we report the goodness of fit and proportion of responses accounted for by the models only for Experiment 1A. It is important to note that similar excellent fits were obtained in all following experiments reported in this article, suggesting that the unidimensional (bimodal and unimodal) models provided good account for participants' responses in all conditions that were investigated.

¹ It is possible that some participants consistently used one strategy but occasionally switched response buttons because they forget the category assignment that they were using. Such a participant would be classified as a flat responder. It is also possible that participants based their categorization decision on both dimensions. To capture either such behavior, we developed an alternative dependent measure that determined whether changes in the stimulus dimensional values from trial to trial were predictive of a switch from one category response to the other. This analysis provided us with model-free weighting of each dimension on individual participant's responses. For instance, a participant would score high weight on length if he responded with the same button on consecutive trials when the current and previous stimulus had similar lengths, but responded with different buttons on consecutive trials when the current and previous stimulus had dissimilar lengths. In short, the results of this alternative analysis closely match those of the response strategy analysis, with the vast majority of participants identified as using bimodal or unimodal strategy indeed showing high weight for that dimension and near-zero weight for the other. These results suggest that the assumption of a unidimensional strategy is a valid one. Additionally, the vast majority of participants classified as flat showed near-zero weight on both dimensions, suggesting that these participants were mostly responding randomly and did not appear to be simply forgetting the button assignments.

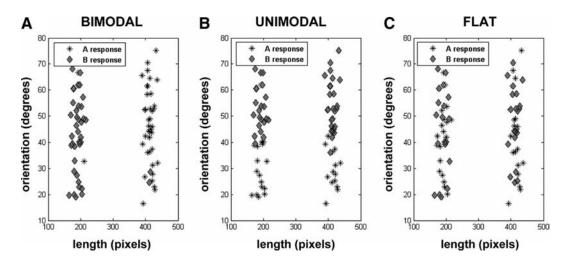
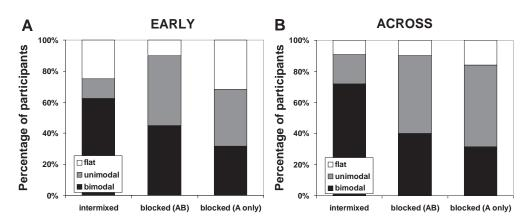


Figure 2. Examples of actual categorization responses for three participants who each used a different response strategy: (A) responses of a participant who based his or her categorization decision on the bimodal dimension; (B) responses of a participant who based his or her categorization decision on the unimodal dimension; (C) responses of a participant who was best fit by a flat response model. Each symbol denotes a stimulus (line) with a particular length (*x*-axis) and orientation (*y*-axis). Stars denote the stimuli that the participant labeled as Category A stimuli, and diamonds denote the stimuli that the participant labeled as Category B stimuli.

ing quite interesting. To ensure that the reversal of the effect observed here was not due to stimulus, category structure, or other methodological differences, but indeed due to a different learning mode, we replicated Experiment 1A but added learning mode (intentional vs. incidental) as a second factor in Experiment 1B. As we observed no significant differences between the blocked AB group and the blocked A-only group, we included only the blocked AB version because it equates the number of training stimuli from both categories. For consistency across the testing phase of Experiments 1A and 1B, we manipulated the participants' learning mode only during the presentation of the training trials, keeping the testing phase identical to that of Experiment 1A in all conditions.

Method



Participants. Eighty University of Texas at Austin students participated in the experiment as partial fulfillment of a course

credit requirement or for pay. All participants had 20/20, or corrected to 20/20, vision. Participants were randomly divided into four groups of 20 participants each: intentional intermixed, intentional blocked, incidental intermixed, incidental blocked.

Stimuli and apparatus. The stimuli and presentation apparatus were identical to those of Experiment 1A.

Procedure. The procedure was similar to Experiment 1A except that 240 testing trials were included instead of 160. As in Experiment 1A, we analyzed categorization strategy both early (during the first 20 testing trials) and across the testing phase. For the across testing phase analysis, we focused on both 160 test trials (as in Experiment 1A) and on all 240 trials. For brevity and consistency across studies, we report only the results based on the first 160 trials. Including all 240 trials yielded minimal differences (maximum of 1 participant changing strategy in any condition).

The exemplar sequence and learning mode were manipulated during the 20-trial training phase. A 2 (sequencing order: inter-

Figure 3. Percentage of participants within each group using the bimodal, unimodal, and flat categorization strategies: (A) strategy use during the first 20 testing trials; (B) strategy use across 160 testing trials.

7	3	6
1	2	υ

Table 2

Model Fit Results From Experiment 1A

		BIC		Accounted for		
Strategy	Bimodal	Unimodal	Flat	Bimodal	Unimodal	Flat
Early						
Bimodal	12(1.3)	32 (0.4)	30 (0.4)	.94 (.01)	.62 (.02)	.59 (.01)
Unimodal	31 (0.7)	12(1.1)	29 (0.6)	.64 (.02)	.93 (.01)	.63 (.02)
Flat	27 (2.4)	28 (2.4)	25 (2.4)	.68 (.04)	.69 (.04)	.66 (.04)
Across						
Bimodal	63 (8.4)	235 (1.4)	226 (0.5)	.94 (.01)	.54 (.01)	.52 (.01)
Unimodal	217 (5.7)	105 (10.8)	207 (5.4)	.63 (.02)	.87 (.02)	.64 (.02)
Flat	224 (10.6)	220 (10.5)	213 (10.6)	.60 (.04)	.60 (.05)	.59 (.04)

Note. Mean Bayesian information criterion (BIC) goodness-of-fit measure and proportion of participants' responses accounted for by bimodal model, unimodal model, and flat (one-parameter) model, separately for participants who were best fit by the bimodal, unimodal, and flat response strategy. Standard errors are in parentheses. The fit of the zero-parameter version of the flat model depends solely on the number of trials (as there is always .5 prediction error for every response) and was thus the same for all participants: BIC = 28 for early 20 test trials; BIC = 222 across the testing phase; and proportion of responses accounted for = .5. Early = fit results for first 20 testing trials; across = fit results across 160 trials.

mixed vs. blocked) \times 2 (learning mode: intentional vs. incidental) factorial design was used. The selection and sequencing of the initial 20 trials in the intermixed and blocked sequencing order condition were the same as for the intermixed group and the blocked AB group from Experiment 1A. The instructions for participants in the intentional learning mode condition were identical to those from Experiment 1A. Participants in the incidental learning mode condition were kept naive before and during the training phase regarding the nature of the experimental task. To facilitate possible incidental category learning during the training phase, we adopted a pleasantness rating task and cover story used successfully in previous unsupervised category learning research (Love, 2003). Participants were asked to view the training stimuli and rate how much they liked each line on the scale from 1 to 7. Participants were told that the ratings would be used to select stimuli for a future experiment. After viewing and rating the training stimuli (sequenced either randomly or blocked by category, as in the intentional condition), the participants were told that the stimuli they just rated, as well as the stimuli they were about to see, were members of two naturally distinct categories. They

Table 3

Categorization Strategy Preference Across Participants in Each Condition of Experiment 1A

	Early		Across	
Condition	Preference	р	Preference	р
Intermixed	Bimodal	.006	Bimodal	.001
Blocked AB	Neither	.593	Neither	.407
Blocked A only	Neither	.500	Neither	.227

Note. Preference results and the *p* values reflect a binomial test of a null hypothesis that each strategy was selected equally often against an alternative hypothesis that the proportion of participants using one strategy was greater than for the other strategy. Bimodal = significant preference for bimodal over unimodal strategy; neither = no significant preference for either strategy. Unimodal strategy was not preferred significantly in any condition of Experiment 1A.

might have noticed the distinction already. If not, they would discover the method of separating the stimuli into the two naturally distinct categories during the rest of the experiment. The testing phase was identical for all participants and involved a categorization judgment without feedback on each trial.

Results and Discussion

The proportion of participants using the bimodal, unimodal, and flat response strategies within each group is depicted in Figure 4. The categorization strategy preferences in each condition across participants are presented in Table 4. In the intentional learning mode condition, the bimodal categorization strategy was significantly preferred over the unimodal strategy in the intermixed condition, but not the blocked condition, replicating the results of Experiment 1A. The opposite was found for the incidental learning mode: Whereas participants in the intermixed condition did not show any strategy preference, participants in the blocked condition were significantly more likely to use the bimodal strategy. This suggests that participants in the incidental intermixed condition did not endorse the underlying category structure in the training stimuli during the pleasantness rating task and were equally likely to pick the bimodal or the unimodal dimension when surprised with the categorization task. Conversely, when the presentation of the training exemplars was blocked, the incidental participants were more likely to match their preference to the underlying category structure. The interaction of factors (Learning Mode × Sequencing) on the probability of using the bimodal strategy was significant for the early testing phase (early: B = 0.934, SE = 0.464, p =.044; across: B = 0.449, SE = 0.470, p = .340; logistic regression for probability of using bimodal strategy).

The results from Experiment 1 suggest that learning mode modulates the effect of exemplar sequencing in unsupervised categorization. In incidental learning, blocking training exemplars by category increased the likelihood of participants using strategy matching the underlying category structure, consistent with previous findings (Clapper & Bower, 1994, 2002). However, this pattern reverses in intentional learning.

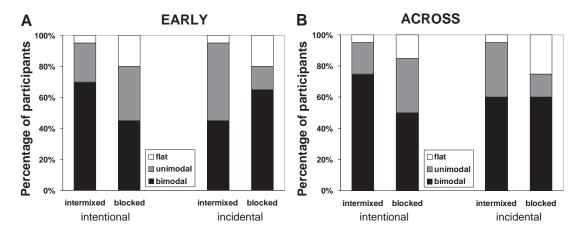


Figure 4. Percentage of participants within each group using the bimodal, unimodal, and flat categorization strategies in Experiment 1B: (A) strategy use during the first 20 testing trials; (B) strategy use across 160 testing trials.

Experiment 2

Experiment 2 further explored sequencing effects in intentional unsupervised learning. Research on recency effects demonstrated how similarity between successive stimuli affects categorization responses. For example, people tend to assign a new stimulus into a different category than the previous stimulus when the new stimulus differs saliently from the previous stimulus (Jones et al., 2006; Jones & Sieck, 2003; Stewart et al., 2002). We hypothesized that in unsupervised learning, participants may be more likely to separate stimuli along the dimension that changes its value more dramatically. In the blocked condition, stimulus-to-stimulus changes were large along the unimodal dimension but minimal along the bimodal dimension, working against the effect of the underlying category structure. In the intermixed condition, stimulus-to-stimulus changes could be large along both dimensions, thus leading the participant to rely mainly on the underlying category structure. Thus, we hypothesized that stimulus-tostimulus changes along the two dimensions are the critical factor in

Table 4

Categorization Strategy Preference Across Participants in Each Condition of Experiment 1B

	Early		Across	
Condition	Preference	р	Preference	р
Incidental				
Intermixed	Bimodal	.032	Bimodal	.010
Blocked	Neither	.402	Neither	.314
Intentional				
Intermixed	Neither	.500	Neither	.180
Blocked	Bimodal	.011	Bimodal	.018

Note. Preference results and the *p* values reflect a binomial test of a null hypothesis that each strategy was selected equally often against an alternative hypothesis that the proportion of participants using one strategy was greater than for the other strategy. Bimodal = significant preference for bimodal over unimodal strategy; Neither = no significant preference for either strategy. Unimodal strategy was not preferred significantly in any condition of Experiment 1B.

categorization strategy selection when the learning mode is intentional.

To test this hypothesis, we constructed three training sequences that accentuated or attenuated the stimulus-to-stimulus contrast on the two dimensions. First, we constructed a training sequence with maximal stimulus-to-stimulus changes along the bimodal dimension and minimal changes along the unimodal dimension. A schematic of this sequence is presented in Figure 5A ("zipper" condition). If stimulus contrast affects strategy selection in intentional learning as we hypothesized, this manipulation should lead to an increase in the bimodal strategy preference. Second, we constructed a training sequence that was a variation of the blocked sequence but avoided large stimulus changes along the unimodal dimension ("blocked-gradual" condition; see Figure 5B). We expected higher bimodal strategy use in this blocked-gradual condition than in the blocked (and perhaps even intermixed) condition from Experiment 1. Finally, we constructed a second variation of the blocked condition that minimized the stimulus contrast along the bimodal dimension and maximized the stimulus contrast along the unimodal dimension ("blocked-sudden" condition; see Figure 5C). This sequencing should further bias the participants toward the unimodal dimension beyond what was observed in the blocked condition of Experiment 1. Experiment 2 compares performance across these three training sequences under intentional learning conditions.

Method

Participants. Eighty-one students from the University of Texas at Austin participated in the study, either as a partial fulfillment of a course requirement or for pay. All participants were tested for 20/20 vision.

Stimuli and apparatus. The stimuli and presentation apparatus were identical to those in Experiments 1 and 2.

Procedure. There were three exemplar sequencing conditions as described above: zipper, blocked-gradual, and blocked-sudden (see Figure 5). The actual training stimuli were selected randomly from the same distributions as in Experiment 1. For each partici-

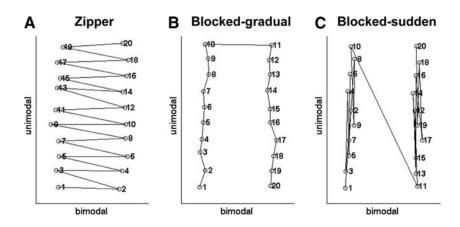


Figure 5. A schematic of the stimulus sequence order (1-20) for the 20 training trials in each condition of Experiment 3.

pant, the first training stimulus was randomly selected from one of the four extreme stimuli.

Results and Discussion

The percentage of participants using the bimodal, unimodal, and flat categorization strategies is presented in Figure 6. The strategy preference in each condition across participants is presented in Table 5. Participants in the zipper condition overwhelmingly selected the bimodal categorization strategy. Participants in the blocked-gradual condition were equally likely to select the unimodal strategy as the bimodal strategy, and participants in the blocked-sudden condition were more likely to select the unimodal dimension. Surprisingly, the blocked-gradual presentation did not prevent participants from focusing on the unimodal dimension and did not lead to better learning than observed in the blocked conditions from Experiment 1. One hypothesis motivating the blocked-gradual condition was that large changes along the unimodal dimension in the blocked condition in Experiment 1 led participants to use the unimodal strategy before the first stimulus from the second category was presented because of large stimulus changes along the unimodal dimension. The blocked-gradual finding in Experiment 2 suggests that participants in the blocked condition tend to form two categories even in the absence of large changes along the unimodal dimension. A more detailed examination of the results is reserved for the General Discussion.

General Discussion

As teachers, parents, or students, we are often faced with situations in which we present, or are presented with, a body of information that must be grouped or organized. In many cases, there is some underlying structure to the information, but learning is unsupervised (or, at the very least, trial-by-trial feedback is absent). This article investigates the effects of different training sequences on subsequent category formation when an underlying category structure exists. Sequencing (order) effects have been shown to affect both intentional supervised category learning (Goldstone, 1996; Jones et al., 2006; Jones & Sieck, 2003; Stewart et al., 2002) and incidental unsupervised category learning (Clapper, 2006; Clapper & Bower, 1994, 2002). However, very little is known about their effect on intentional unsupervised category learning, an everyday form of categorization.

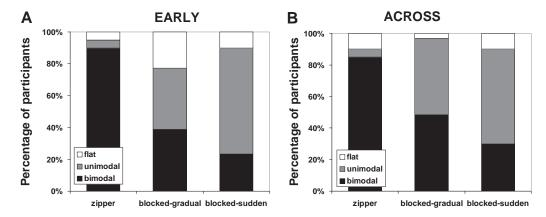


Figure 6. Percentage of participants using the bimodal, unimodal, and flat categorization strategies in Experiment 2: (A) best fitting strategy during the first 20 testing trials; (B) best fitting strategy across 160 testing phase trials.

Table 5	
Categorization Strategy Preference Across Participants in East	ch
Condition of Experiment 2	

Early		у	Acros	5S
Condition	Preference	р	Preference	р
Zipper Blocked-gradual Blocked-sudden	Bimodal Neither Unimodal	<.001 >.5 .010	Bimodal Neither Unimodal ^a	<.001 >.5 .061

Note. Preference results and the *p* values reflect a binomial test of a null hypothesis that each strategy was selected equally often against an alternative hypothesis that the proportion of participants using one strategy was greater than for the other strategy. Bimodal = significant preference for bimodal over unimodal strategy; neither = no significant preference for either strategy; unimodal = significant preference for unimodal over bimodal strategy.

^a Marginal significance.

In this article, we focused on this understudied form of categorization and investigated how exemplar sequencing affects people's ability to match their categorization strategy to an underlying category structure during intentional learning. We demonstrated that the order of initial stimuli and primarily the contrast between successive stimuli have a major effect on categorization strategy selection and that this effect is different for intentional learning from that found for incidental learning (Clapper, 2006; Clapper & Bower, 1994, 2002). Below we summarize these results and discuss how stimulus contrast and other factors affect unsupervised category learning.

Exemplar Sequencing and Stimulus Contrast Effects in Intentional Unsupervised Learning

Across two experiments, we examined unsupervised categorization strategy preferences in five conditions that varied the sequence of the training exemplars. The contrast between the current and the previous stimulus has been shown to strongly influence categorization responses in intentional supervised categorization tasks (Jones et al., 2006; Jones & Sieck, 2003). Inspired by this research, we hypothesized that participants under intentional learning conditions may use the contrast between successive stimuli to guide categorization strategy selection. To quantify the stimulusto-stimulus changes associated with each sequencing condition, we computed the cumulative stimulus value change along each dimension observed by each participant in each condition. Graphical depiction of the actual cumulative changes along each dimension observed in the five sequencing conditions investigated under the intentional learning mode is presented in Figure 7. The associated categorization strategy preferences during early testing trials are presented in Figure 8.

Figures 7 and 8 show how the cumulative changes along the two dimensions affect the observed strategy preferences. First, participants were more likely to select the bimodal categorization strategy when the bimodal dimension showed larger cumulative changes. Second, conditions associated with larger changes along the unimodal than the bimodal dimension were associated with a lack of preference for the bimodal strategy, suggesting that emphasizing the unimodal dimension can occlude the underlying

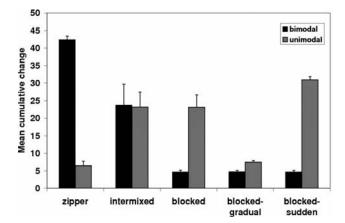


Figure 7. Cumulative stimulus-to-stimulus changes along the bimodal and unimodal dimensions observed during training by participants in different sequencing conditions. The data are in normalized units corresponding to a standard deviation of stimulus values along the unimodal dimension (100 pixels for length and 15° for orientation). The error bars represent standard deviation across participants.

category structure. Interestingly, eliminating the large stimulus-tostimulus changes along the unimodal dimension in the blockedgradual condition was not sufficient to induce a preference for the bimodal categorization strategy. Rather, large changes along the bimodal dimension (as present in the intermixed condition and to the extreme in the zipper condition) were necessary to induce a preference for the bimodal categorization strategy.

To quantify the effect of the cumulative change along each dimension on strategy preferences, we ran a logistic regression analysis with the probability of selecting the bimodal versus unimodal strategy as a dependent variable and the cumulative changes along each dimension as independent variables, including all participants across the five sequencing conditions. The odds of se-

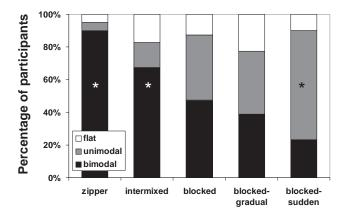


Figure 8. Percentage of participants using the bimodal, unimodal, and flat categorization strategies during the early testing trials from five exemplar sequencing conditions. Data from the zipper, blocked-gradual, and blocked-sudden conditions are taken from Experiment 2. Data for the intermixed and blocked condition were pooled across Experiments 1A (intermixed and blocked AB condition) and 1B (intentional intermixed and intentional blocked condition). Asterisk denotes significant preference for a given strategy in that condition.

lecting a bimodal strategy (i.e., p(bimodal)/p(unimodal)) increase with increased cumulative change along the bimodal dimension $(b = 0.084, SE = 0.020, p < .001, \exp(b) = 1.087)$ and decrease with increased cumulative change along the unimodal dimension $(b = -0.031, SE = 0.021, p = .139, \exp(b) = 0.967)$. Adding dummy-coded variables for the five sequencing conditions into the logistic model did not significantly improve the fit of the model, $\chi^2(4, N = 143) = 3.78, p = .626$, suggesting that the model provides a reasonable fit for all five sequencing conditions.

Although the explanatory effect of the unimodal dimension cumulative change beyond what was already explained by the bimodal dimension did not reach significance, it is important to note that this lack of significance may reflect the design of our experiments rather than signify no effect (which would be surprising given the results of the blocked-sudden condition). As we aimed to explore extreme cases of sequencing, the resulting cumulative changes along the unimodal dimension were, across participants in all conditions, negatively correlated with the changes along the bimodal dimension (r = -.360, p < .001). Therefore, we cannot unambiguously estimate the independent effects of two dimensions. When testing for the effect of the unimodal dimension alone, the effect is significant (b = -0.053, SE = 0.019, p = .006, exp(b) = 0.948).

The effect of the initial sequencing (see Figure 8) stands in contrast to the findings of Colreavy and Lewandowsky (2008), who found no effect of the initial stimulus order on participants' strategy selection using a similar category structure. Importantly, though, they did not introduce explicit sequence manipulations like those included in the current report. To replicate their condition, we ran the logistic regression analysis including data from our analogous, intermixed condition. In agreement with their findings, the effect of the cumulative change along either dimension was nonsignificant (all p > .2). Thus, as the variability of cumulative change along each dimension was fairly limited within each condition compared with the variability between conditions (see Figure 7), the between-conditions comparison was needed to reveal the relationship.

Intentionality of Learning

The results observed here under intentional learning conditions are in direct contrast to those observed under incidental learning conditions (Clapper, 2006; Clapper & Bower, 1994, 2002). For example, Clapper and Bower (1994) found minimal evidence for unsupervised category learning in their intermixed training condition but found significant evidence for category learning in their blocked condition. In a slightly different incidental paradigm, Medin and Bettger (1994) found superior category learning (as measured by recognition memory) when they minimized stimulusto-stimulus changes compared with maximized stimulus-tostimulus changes, just the opposite from that observed here for intentional category learning. We hypothesized and tested in Experiment 1B that intentionality of learning is the main factor responsible for the different pattern of results. We found that in contrast to participants in intentional learning, participants in the incidental learning mode did show significant preference for the bimodal strategy in the blocked but not the intermixed condition. Therefore, intentionality of learning needs to be taken into account when studying the mechanism of unsupervised category learning.

Other Factors

It is important to note that other factors, beyond the scope of this article, have also been shown to affect unsupervised category learning. First, the nature of the underlying category structure plays a major role in unsupervised learning (Anderson, 1991; Ashby et al., 1999; Billman & Knutson, 1996; Pothos & Chater, 2002; Stewart & Chater, 2002). For example, Pothos and Chater (2002) showed that highly separable categories (categories that maximize within category similarity and minimize between category similarity) are most intuitive. Second, prior knowledge aids unsupervised learning (Clapper, 2007; Kaplan & Murphy, 1999). For example, Clapper (2007) showed that prior knowledge makes different features less confusable and less interchangeable, increasing the probability that participants discover feature intercorrelations in complex category structures. Third, the learner's current task and goal also determine learned category representations (Love, 2003; Markman & Ross, 2003; Yamauchi, Love, & Markman, 2002). For example, Love (2003) showed that a particular task that a participant pursues during incidental category learning determines what category structures are likely to be acquired. How category structure, prior knowledge, and participants' goals interact with exemplar sequencing and learning mode is a question for future research.

References

- Ahn, W., & Medin, D. L. (1992). A two-stage model of category construction. Cognitive Science: A Multidisciplinary Journal, 16(1), 81–121.
- Anderson, J. R. (1991). The adaptive nature of human categorization. *Psychological Review*, 98(3), 409–429.
- Ashby, F. G. (1992). Multidimensional models of categorization. In F. G. Ashby (Ed.), *Multidimensional models of perception and cognition* (pp. 449–483). Hillsdale, NJ: Erlbaum.
- Ashby, F. G., Queller, S., & Berretty, P. M. (1999). On the dominance of unidimensional rules in unsupervised categorization. *Perception & Psychophysics*, 61, 1178–1199.
- Ashby, F. G., & Townsend, J. T. (1986). Varieties of perceptual independence. *Psychological Review*, 93(2), 154–179.
- Billman, D., & Heit, E. (1988). Observational learning from internal feedback: A simulation of an adaptive learning method. *Cognitive Science*, 12(4), 587–625.
- Billman, D., & Knutson, J. (1996). Unsupervised concept learning and value systematicity: A complex whole aids learning the parts. *Journal of Experimental Psychology: Learning, Memory, and Cognition,* 22(2), 458–475.
- Brainard, D. H. (1997). Psychophysics software for use with MATLAB. Spatial Vision, 10, 433–436.
- Clapper, J. P. (2006). When more is less: Negative exposure effects in unsupervised learning. *Memory & Cognition*, 34(4), 890–902.
- Clapper, J. P. (2007). Prior knowledge and correlational structure in unsupervised learning. *Canadian Journal of Experimental Psychology*, 61(2), 109–127.
- Clapper, J. P., & Bower, G. H. (1994). Category invention in unsupervised learning. Journal of Experimental Psychology: Learning, Memory, and Cognition, 20(2), 443–460.
- Clapper, J. P., & Bower, G. H. (2002). Adaptive categorization in unsupervised learning. *Journal of Experimental Psychology: Learning, Mem*ory, and Cognition, 28(5), 908–923.
- Colreavy, E., & Lewandowsky, S. (2008). Strategy development and learning differences in supervised and unsupervised categorization. *Memory & Cognition*, 36(4), 762–775.

- Fried, L. S., & Holyoak, K. J. (1984). Induction of category distributions: A framework for classification learning. *Journal of Experimental Psychology: Learning, Memory, and Cognition, 10*(2), 234–257.
- Goldstone, R. L. (1996). Isolated and interrelated concepts. *Memory & Cognition*, 24(5), 608–628.
- Jones, M., Love, B. C., & Maddox, W. T. (2006). Recency effects as a window to generalization: Separating decisional and perceptual sequential effects in category learning. *Journal of Experimental Psychology: Learning, Memory, and Cognition*, 32(2), 316–332.
- Jones, M., & Sieck, W. R. (2003). Learning myopia: An adaptive recency effect in category learning. *Journal of Experimental Psychology: Learning, Memory, and Cognition*, 29(4), 626–640.
- Kaplan, A. S., & Murphy, G. L. (1999). The acquisition of category structure in unsupervised learning. *Memory & Cognition*, 27(4), 699– 712.
- Love, B. C. (2003). The multifaceted nature of unsupervised category learning. *Psychonomic Bulletin & Review*, 10(1), 190–197.
- Markman, A. B., & Ross, B. H. (2003). Category use and category learning. *Psychological Bulletin*, 129(4), 592–613.
- Medin, D. L., & Bettger, J. G. (1994). Presentation order and recognition of categorically related examples. *Psychonomic Bulletin & Review*, 1(2), 250–254.
- Medin, D. L., Wattenmaker, W. D., & Hampson, S. E. (1987). Family resemblance, conceptual cohesiveness, and category construction. *Cognitive Psychology*, 19(2), 242–279.
- Nosofsky, R. M. (1985). Overall similarity and the identification of separable-dimension stimuli: A choice model analysis. *Perception & Psychophysics*, 38(5), 415–432.
- Nosofsky, R. M. (1986). Attention, similarity, and the identification-

categorization relationship. Journal of Experimental Psychology: General, 115(1), 39-57.

- Pelli, D. G. (1997). The Video Toolbox software for visual psychophysics: Transforming numbers into movies. *Spatial Vision*, 10, 437–442.
- Pothos, E. M., & Chater, N. (2002). A simplicity principle in unsupervised human categorization. *Cognitive Science*, 26(3), 303–343.
- Regehr, G., & Brooks, L. R. (1995). Category organization in free classification: The organizing effect of an array of stimuli. *Journal of Experimental Psychology: Learning, Memory, and Cognition*, 21(2), 347–363.
- Schwarz, G. (1978). Estimating the dimension of a model. Annals of Statistics, 6, 461–464.
- Shepard, R. N. (1964). Attention and the metric structure of the stimulus space. *Journal of Mathematical Psychology*, 1, 54–87.
- Stewart, N., Brown, G. D. A., & Chater, N. (2002). Sequence effects in categorization of simple perceptual stimuli. *Journal of Experimental Psychology: Learning, Memory, and Cognition*, 28(1), 3–11.
- Stewart, N., & Chater, N. (2002). The effect of category variability in perceptual categorization. *Journal of Experimental Psychology: Learning, Memory, and Cognition*, 28(5), 893–907.
- Yamauchi, T., Love, B. C., & Markman, A. B. (2002). Learning nonlinearly separable categories by inference and classification. *Journal of Experimental Psychology: Learning, Memory, and Cognition, 28*(3), 585–593.
- Zeithamova, D., & Maddox, W. T. (2007). The role of visuospatial and verbal working memory in perceptual category learning. *Memory & Cognition*, 35(6), 1380–1398.

Received September 6, 2007 Revision received December 3, 2008

Accepted December 11, 2008